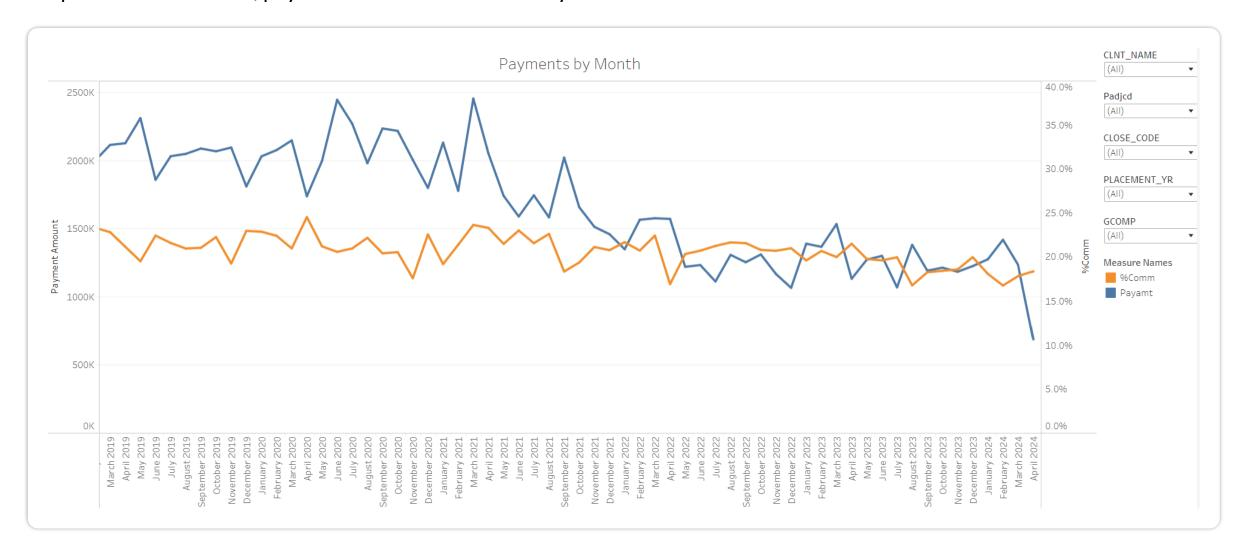
Reporting Views Brief Overview, Apr'24

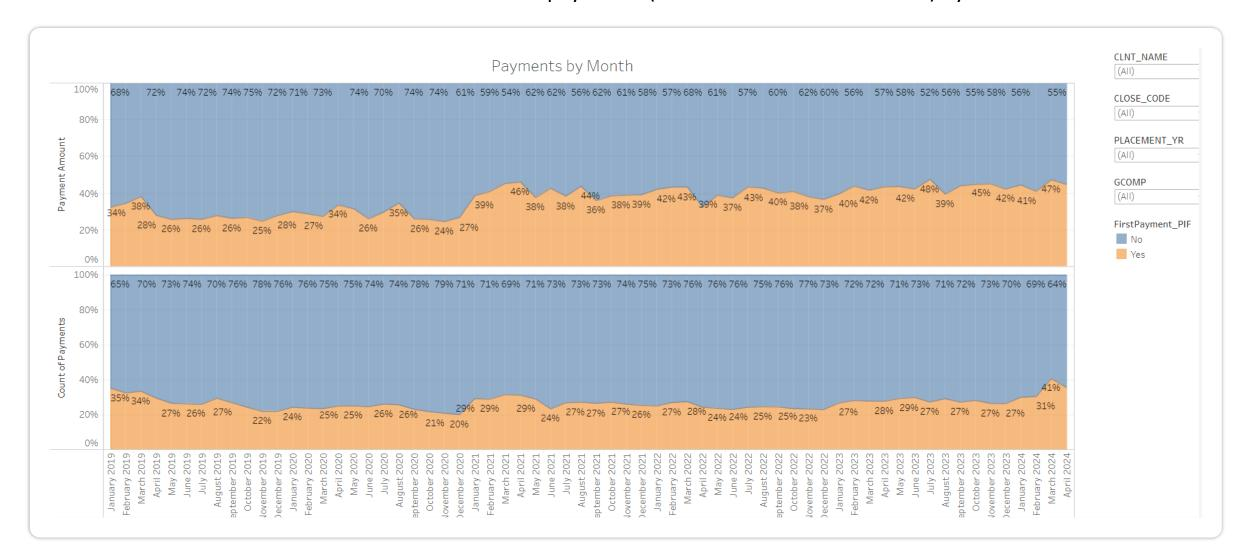
Payment & Commission

Captures the trend of \$payments and %commission by month



First Payment Settlements

Information on # of settlements that were first time payments (and the associated amounts) by month



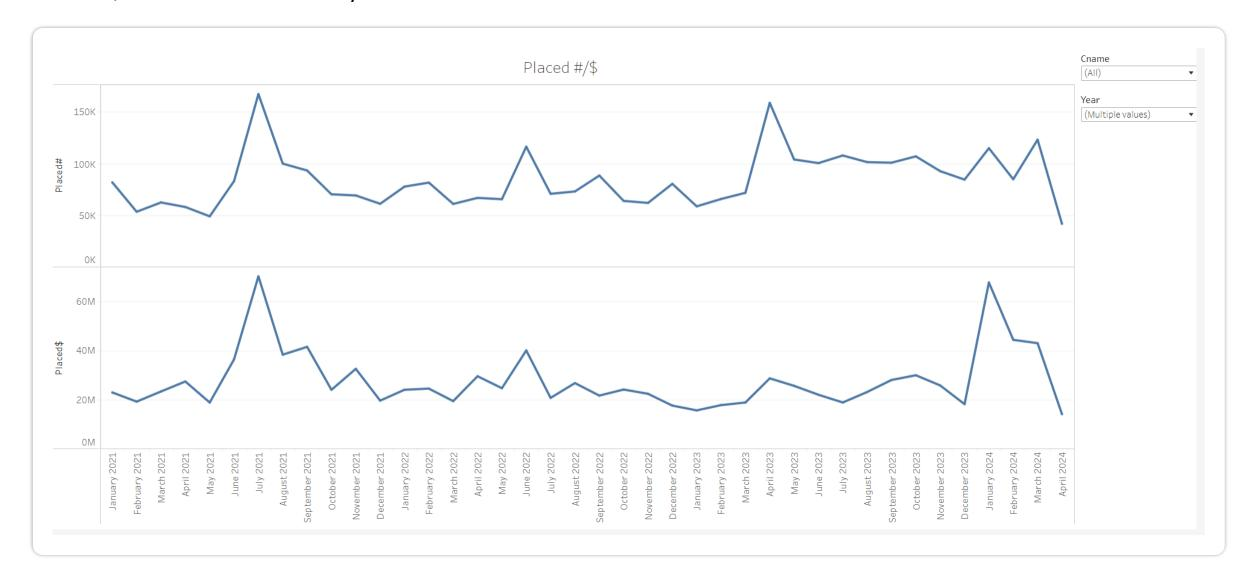
Placement History

Placement data (including KPIs such as placed amount, commission, PIF#, active/inactive etc.) by placement year/month

						Pla	acement	History							(AII)
Year of Yr	Month of Yr	Placed#	Placed\$	Payment\$-M	Payment\$	Commissions\$	PIF#	Closed Active#	Closed Active\$	Closed InActi	Closed InActi	Recovery %	Active#	Active\$	67
	May	65.27K	\$24.67M	\$8.8K	1.54M	\$334.01K	10.44K	11.76K	\$6.19M	8.71K	\$5.89M	6.23%	34,364	\$10.9M	
	June	116.16K	\$40.03M	\$15.7K	1.68M	\$364.00K	13.18K	14.66K	\$8.40M	29.28K	\$13.94M	4.20%	59,036	\$15.7M	
	July	70.51K	\$20.73M	\$5.3K	1.29M	\$284.67K	8.74K	5.41K	\$3.79M	11.58K	\$6.13M	6.21%	44,770	\$9.4M	
	August	72.81K	\$26.75M	\$8.9K	1.68M	\$374.67K	9.61K	9.41K	\$5.06M	11.49K	\$6.44M	6.30%	42,294	\$13.5M	
	September	88 21K	\$21 66M	\$9.7K	1 44M	\$318 70K	12 30K	11 13K	\$4.34M	10 16K	\$3.52M	6 64%	54,621	\$12.3M	
	October	63.65K	\$24.13M	\$12.8K	1.07M	\$237.57K	8.34K	8.01K	\$3.30M	8.65K	\$4.67M	4.43%	38,653	\$15.0M	
	November	61.68K	\$22.39M	\$6.8K	1.15M	\$238.54K	8.03K	6.58K	\$4.31M	8.32K	\$5.67M	5.13%	38,744	\$11.2M	
	December	80.16K	\$17.59M	\$9.9K	1.29M	\$285.00K	11.47K	9.01K	\$2.09M	12.42K	\$3.72M	7.35%	47,259	\$10.4M	
	Total	904.60K	\$295.45M	\$113.4K	17.18M	\$3,747.50K	126.63K	114.14K	\$52.03M	146.14K	\$75.77M	5.82%	517,693	\$148.5M	
2023	January	58.36K	\$15.65M	\$11.1K	1.01M	\$224.91K	8.54K	5.37K	\$2.56M	7.36K	\$2.91M	6.48%	37,081	\$9.0M	
	February	65 47K	\$17 79M	\$10.2K	1 13M	\$249 22K	9 67K	9 53K	\$3.96M	7 60K	\$4.06M	6.35%	38,672	\$8 6M	
	March	71.46K	\$18.85M	\$16.0K	1.16M	\$250.40K	8.841	7.46K	\$3.64M	11.73K	\$3.17M	6.16%	43,433	\$10.7M	
	April	158.64K	\$28.68M	\$18.9K	1.63M	\$343.25K	18.40K	7.70K	\$3.57M	13.11K	\$3.34M	5.67%	119,429	\$20.1M	
	May	103.77K	\$25.63M	\$27.0K	1.41M	\$307.96K	11.53K	2.27K	\$2.09M	9.45K	\$4.54M	5.52%	80,526	\$17.5M	
	June	100.27K	\$22.01M	\$23.4K	1.22M	\$255.65K	11.35K	2.18K	\$1.95M	8.45K	\$3.68M	5.55%	78,291	\$15.0M	
	July	107.64K	\$18.86M	\$23.1K	1.13M	\$235.23K	12.12K	1.95K	\$1.64M	6.21K	\$2.16M	6.01%	87,367	\$13.8M	
	August	101.22K	\$23.13M	\$31.1K	1.16M	\$252.09K	10.68K	2.12K	\$2.29M	9.08K	\$3.98M	5.03%	79,338	\$15.5M	
	September	100.65K	\$28.01M	\$24.0K	1.00M	\$214.77K	8.97K	0.60K	\$0.33M	12.81K	\$6.34M	3.56%	78,279	\$20.1M	
	October	106./9K	\$29.94M	\$34.9K	1.22M	\$260.86K	9.8/K	0.44K	\$0.50M	5.56K	\$3.30M	4.06%	90,91/	\$24.8M	
	November	92.46K	\$25.80M	\$44.1K	1.04M	\$220.21K	8.23K	0.33K	\$0.13M	4.68K	\$3.43M	4.04%	79,217	\$21.1M	
	December	84.28K	\$18.17M	\$41.0K	0.67M	\$138.73K	7.02K	0.89K	\$0.36M	3.43K	\$1.80M	3.67%	72,938	\$15.3M	
	Total	1,151.01K	\$272.50M	\$304.8K	13.79M	\$2,953.29K	125.22K	40.85K	\$23.02M	99.46K	\$42.71M	5.06%	885,488	\$191.5M	
2024	January	114.69K	\$67.68M	\$61.7K	0.69M	\$149.31K	6.37K	0.27K	\$0.19M	4.68K	\$3.97M	1.02%	103,368	\$62.7M	
	February	84.61K	\$44.35M	\$96.5K	0.45M	\$96.55K	4.10K	0.29K	\$0.06M	2.98K	\$2.26M	1.01%	77,244	\$41.6M	
	March	122.95K	\$42.99M	\$113.3K	0.24M	\$51.84K	2.44K	0.06K	\$0.03M	1.44K	\$0.67M	0.56%	119,006	\$42.0M	
	April	41.48K	\$14.12M	\$19.6K	0.02M	\$3.92K	0.27K	0.03K	\$0.02M	0.36K	\$0.22M	0.14%	40,822	\$13.9M	
	Total	363.73K	\$169.14M	\$291.0K	1.40M	\$301.61K	13.18K	0.65K	\$0.29M	9.46K	\$7.11M	0.83%	340,440	\$160.2M	
Grand Total		7,363.63K	\$2,265.11M	\$968.6K	158.85M	\$37,619.28K	1,244.60K	817.53K	\$348.26M	2,549.47K	\$926.39M	7.01%	2,752,034	\$812.8M	

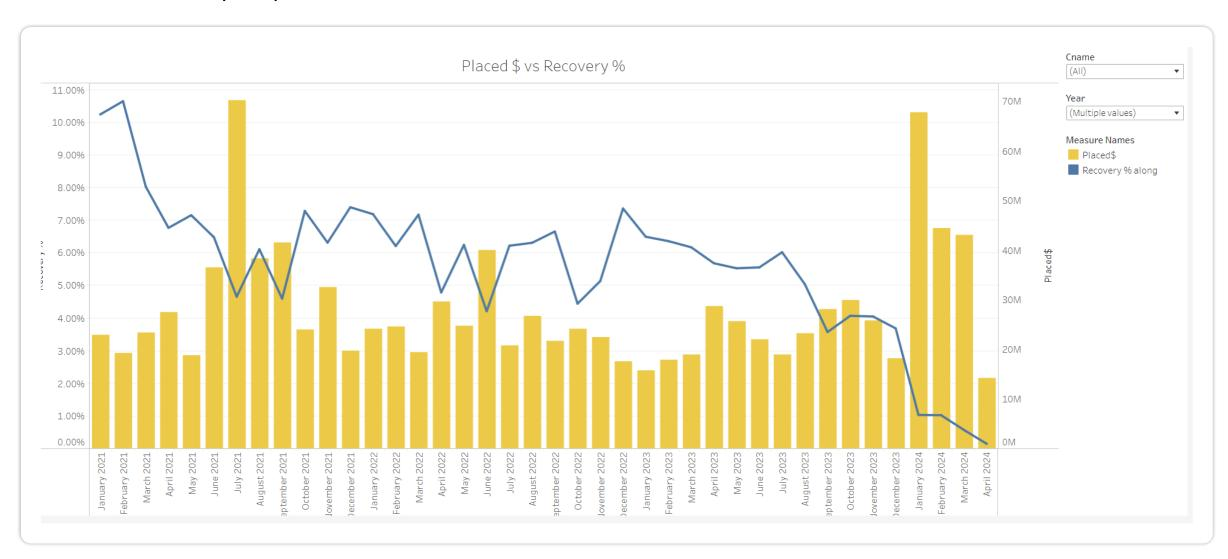
Placement

Placed \$ vs Placed Account #s by month



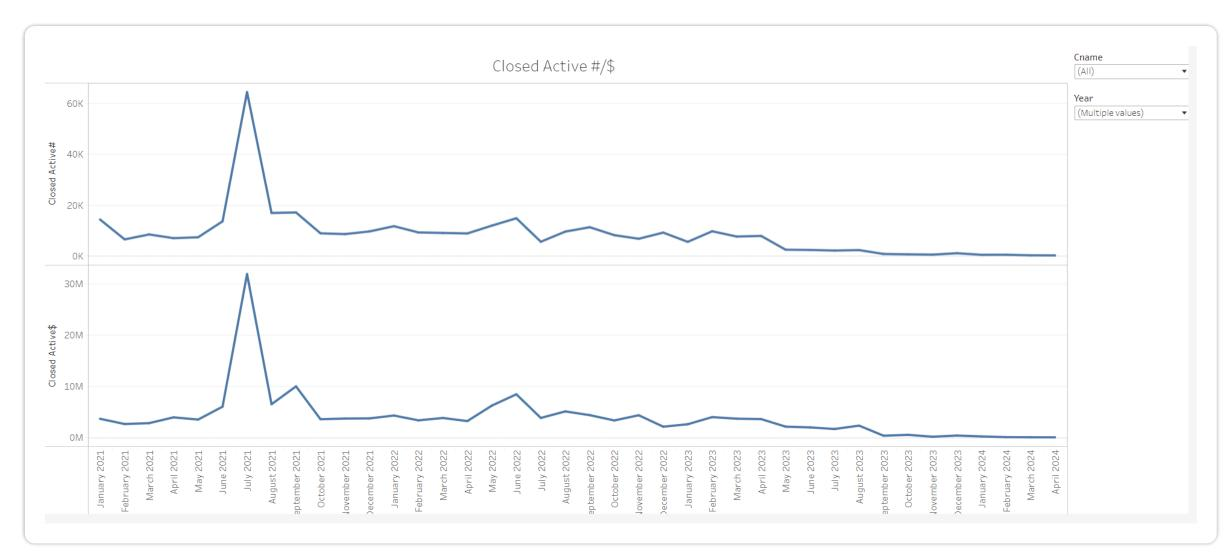
Placement Recovery

Placed \$ vs Recovery % by month



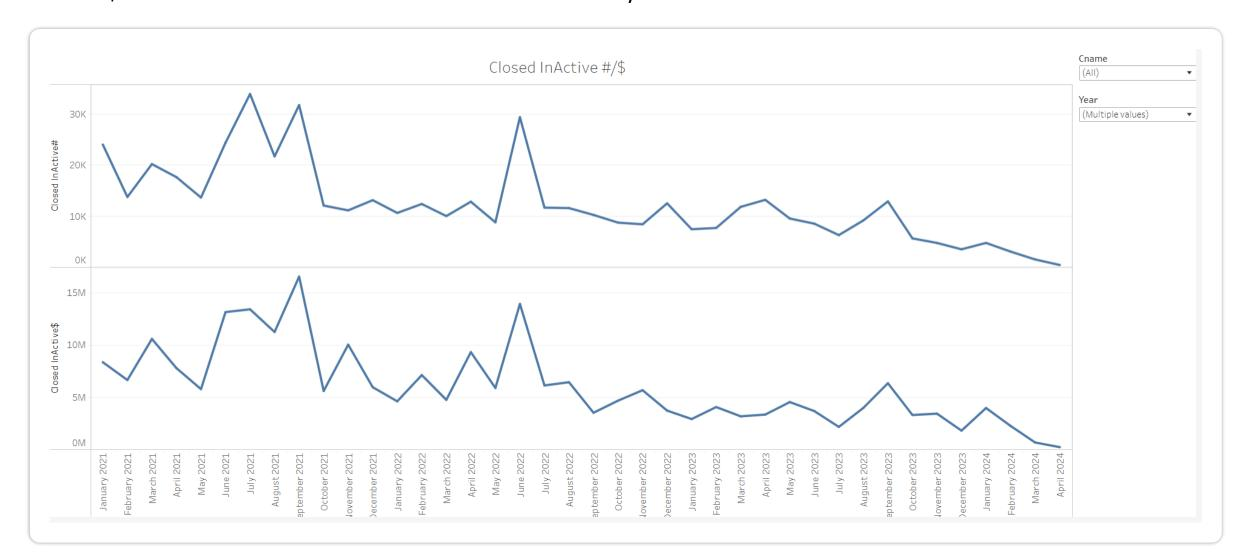
Closed Active Accounts

Placed \$ vs Placed Account #s for Closed Active accounts by month



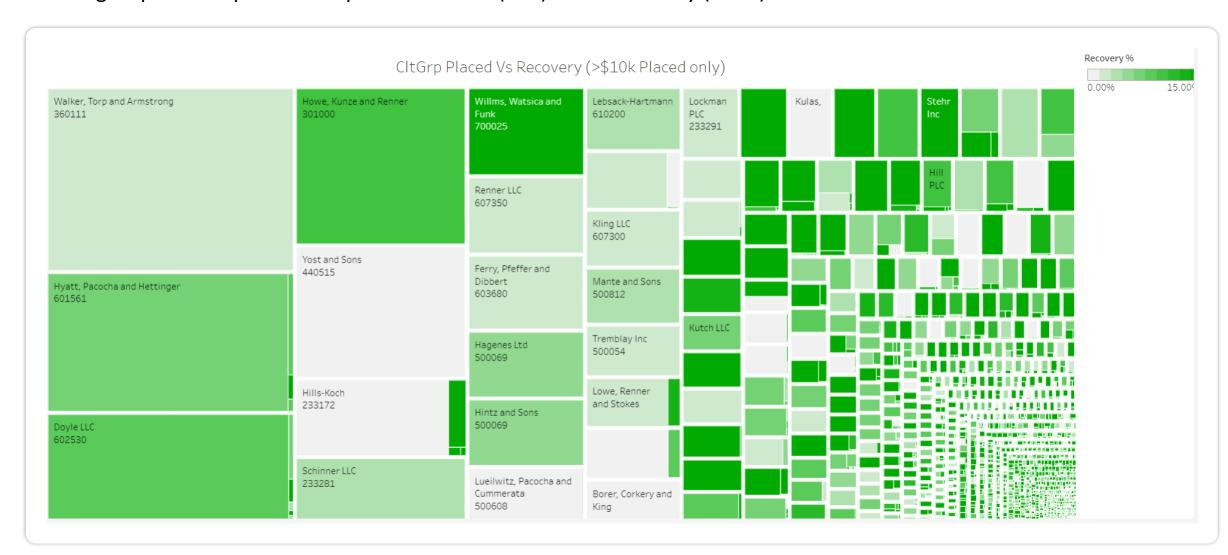
Closed InActive Accounts

Placed \$ vs Placed Account #s for Closed InActive accounts by month



Client Group Productivity

Client group heatmap based on placed amount (size) and %recovery (color)



Client Productivity

Client heatmap (for a selected client group) based on placed amount (size) and %recovery (color)



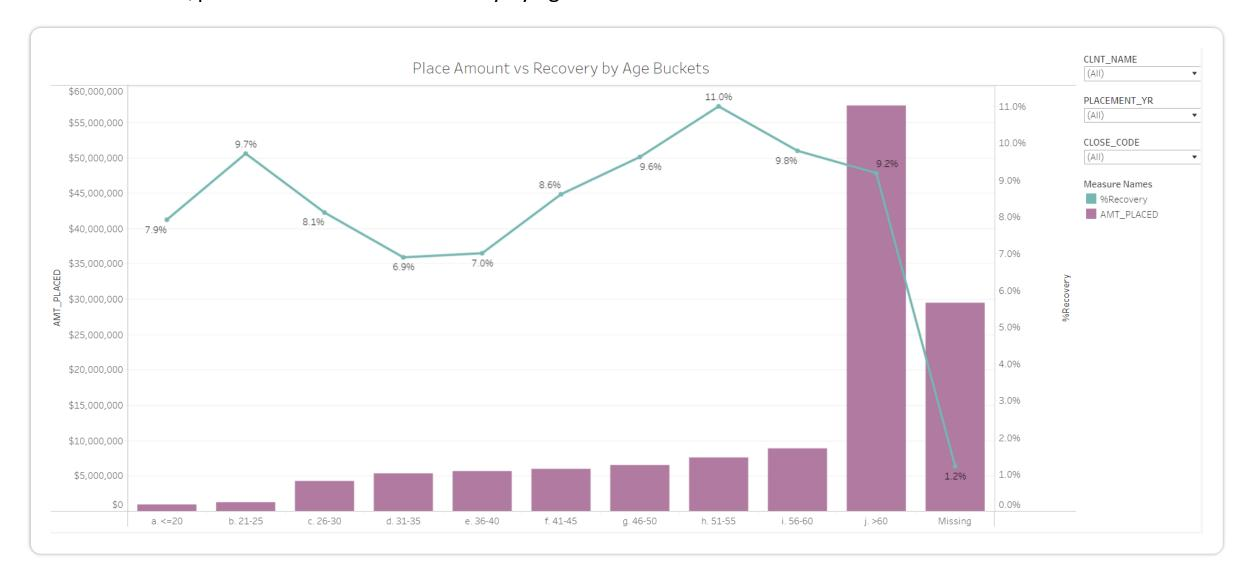
Account Summary

Account details such as account number, name, address, placed amount, payments till date etc.

					Account Repo	ort						CLNT_NAME (All)	
CLNT_AC# 24974-3148008	CLNT_NAME Ratn-Schmitt	CLNT_NUMBER	PLACE_DT	LAST_TXN_DT ZU18-U8-3U	FIRST_NAME SUPRENIA DENISE	LAST_NAME RANDULPH	ADDRESS_2 /U KHEATOWN KU	CITY CHUCKEY	STATE	ZIP 3/b4⊥	CLOSE_	PLACEMENT_YR	
	Spinka-Rosenbaum	100042	2018-09-11	2018-08-30	SUPRENIA DENISE	RANDOLPH	70 RHEATOWN RD	CHUCKEY	TN	37641	2	(Multiple values)	
24974-3165662	Rath-Schmitt	100042	2018-10-22	2018-09-07	SUPRENIA DENISE	RANDOLPH	70 RHEATOWN RD	CHUCKEY	TN	37641	2		
	Spinka-Rosenbaum	100042	2018-10-22	2018-09-07	SUPRENIA DENISE	RANDOLPH	70 RHEATOWN RD	CHUCKEY	TN	37641	2	CLOSE_CODE	
24975-3174615	Rath-Schmitt	100042	2018-10-15	2018-10-04	MICHAEL CLAYTON	GILLIAM	1080 OAK DRIVE CIRCLE	KINGSPORT	TN	37665	2	(AII)	
	Spinka-Rosenbaum	100042	2018-10-15	2018-10-04	MICHAEL CLAYTON	GILLIAM	1080 OAK DRIVE CIRCLE	KINGSPORT	TN	37665	2		
24975-3247228	Rath-Schmitt	100042	2019-01-29	2019-01-15	MICHAEL CLAYTON	GILLIAM	1080 OAK DRIVE CIRCLE	KINGSPORT	TN	37665	2		
	Spinka-Rosenbaum	100042	2019-01-29	2019-01-15	MICHAEL CLAYTON	GILLIAM	1080 OAK DRIVE CIRCLE	KINGSPORT	TN	37665	2		
24975-3281510	Rath-Schmitt	100042	2019-03-15	2019-03-04	MICHAEL CLAYTON	GILLIAM	1080 OAK DRIVE CIRCLE	KINGSPORT	TN	37665	2		
	Spinka-Rosenbaum	100042	2019-03-15	2019-03-04	MICHAEL CLAYTON	GILLIAM	1080 OAK DRIVE CIRCLE	KINGSPORT	TN	37665	2		
24976	Anderson, Pacocha	100038	2019-08-26	2018-07-05	PERRY	THOMPSON	15 ALEXIS DR	SEABROOK	SC	29940	1		
24976-2737446	Rath-Schmitt	100042	2017-05-01	2017-02-21	ANGELA M	WILLIAMSON	206 RAINBOW DR	JONESBOROUG	SH TN	37659	1		
	Spinka-Rosenbaum	100042	2017-05-01	2017-02-21	ANGELA M	WILLIAMSON	206 RAINBOW DR	JONESBOROUG	SH TN	37659	1		
24977	Anderson, Pacocha	100038	2017-05-04	2016-07-07	KATHLEEN	WILSON	706 MYSTIC DR WEST	BEAUFORT	SC	29902	R		
	and Kautzer		2017-12-13	2017-04-21	KATHLEEN	WILSON	706 MYSTIC DR WEST	BEAUFORT	SC	29902	R		
24978	Anderson, Pacocha	100038	2017-05-04	2016-07-02	LISA	MILLER	909 JAY ST	BEAUFORT	SC	29906	R		
	and Kautzer		2017-11-03	2017-01-16	LISA	MILLER	909 JAY ST	BEAUFORT	SC	29906	R		
24979	Anderson, Pacocha	100038	2017-04-27	2016-07-08	DAVID	BROWN	96 JASMINE ST	YEMASSEE	SC	29945	R		
	and Kautzer			2016-09-02	DAVID	BROWN	96 JASMINE ST	YEMASSEE	SC	29945	R		
			2017-11-03	2016-12-08	DAVID	BROWN	96 JASMINE ST	YEMASSEE	SC	29945	R		
				2017-01-30	DAVID	BROWN	96 JASMINE ST	YEMASSEE	SC	29945	R		
24981	Anderson, Pacocha	100038	2017-04-26	2016-07-03	JAMES	BALLARD	1305 TALBIRD RD	BEAUFORT	SC	29902	R		
	and Kautzer		2017-11-13	2017-03-08	JAMES	BALLARD	1305 TALBIRD RD	BEAUFORT	SC	29902	R		
	Heaney, Bahringer a.	. 100142	2024-02-07	2023-10-02	DONNA	WEST	11929 N SHORE DR	HILLSBORO	ОН	45133			
24982	Anderson, Pacocha	100038	2017-12-13	2017-04-03	APRIL	LEAMON	18 LILLY DR	SEABROOK	SC	29940	R		
	and Kautzer		2018-04-05	2017-10-01	APRIL	LEAMON	18 LILLY DR	SEABROOK	SC	29940	R		
			2018-06-07	2017-08-01	APRIL	LEAMON	18 LILLY DR	SEABROOK	SC	29940	R		
			2019-01-07	2018-04-08	APRIL	LEAMON	18 LILLY DR	SEABROOK	SC	29940	R		

KPI Distribution by Age

Distribution of \$placed amounts and %recovery by age buckets



KPI Distribution by \$placed amount

Distribution of \$placed amounts and %recovery by \$placed amount buckets



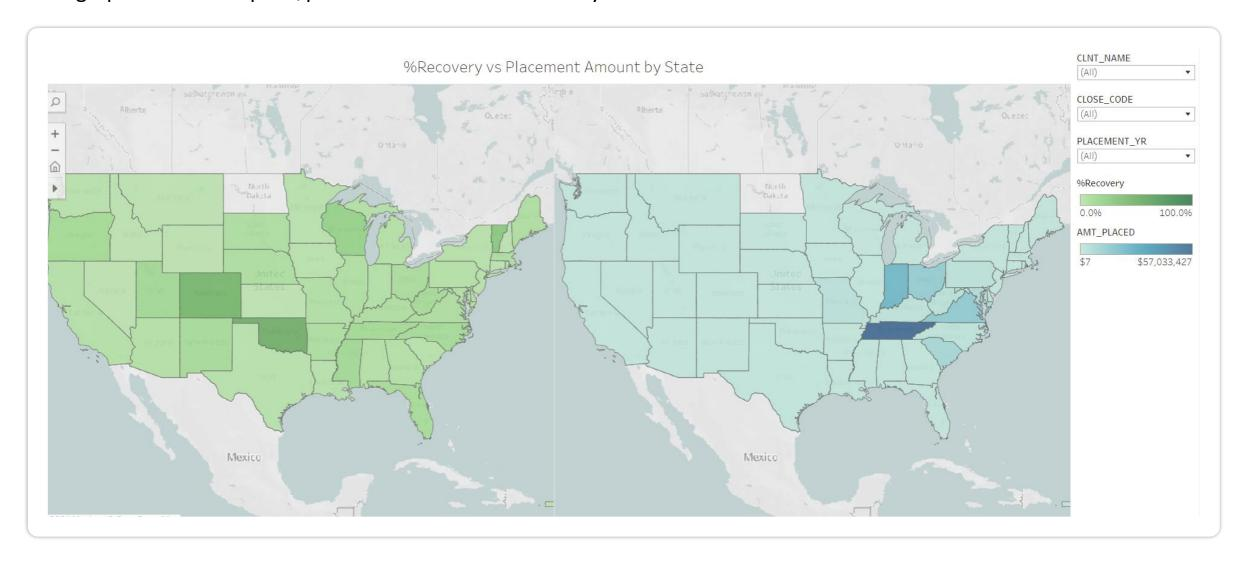
No Call List

Details of active accounts that have had no payments or calls in last 6 months

			٨	ccountcu	i+b no calle a	nd no navma	nte in lac	+ 6 m+hc				CLNT_NAME
			P	accounts w	ith no calls a	па по раупте	ents in ias	it o miths				(AII)
CLNT_NAME	CLNT_AC#	FIRST_NAME	LAST_NAME	PLACE_DT	LAST_WRKD_DT	LAST_PAY_DT	CELL_PH	HOME_PH	WORK_PH	AMT_PLACED	PMTS_TO_DATE	CLOSE_CODE
Abshire-Altenw	000663460008	AARON L	NOLAN	2021-04-09	2021-04-09					\$80	\$0	
	001693620081	HOWARD K	STUBBS	2021-04-09	2021-04-09					\$70	\$0	
	001750120001	ROBERT E	MIRE	2021-04-09	2021-04-09					\$1,098	\$0	Amount_Placed_Bkt
	001874990001	CHRISTOPHR J	WILZBACH	2021-04-09	2021-04-09					\$0	\$0	(AII)
	009553390013	SHARON K	WOLFE	2021-04-09	2021-04-09					\$35	\$0	
	0002472440047	LINDA G	SWATZELL	2021-04-09	2021-04-09					\$2	\$0	PLACEMENT_YR
	0002532830002	CHARLES E	YORK	2021-04-09	2021-04-09					\$52	\$0	(Multiple values)
	0003467070006	JOE H	TERRY	2021-04-09	2021-04-09					\$47	\$0	
	0003492270034	DOROTHY E	REAGAN	2021-04-09	2021-04-09					\$40	\$0	
	0003747430011	MARY CYNTHIA	SNIDER	2021-04-09	2021-04-09					\$929	\$0	
	0003850420038	CAROL L	VARNELL	2021-04-09	2021-04-09					\$30	\$0	
	0004256450003	PHYLLIS A	SISSUM	2021-04-09	2021-04-09					\$193	\$0	
	0004278530006	NANCY E	PEOPLES	2021-04-09	2021-04-09					\$43	\$0	
	0004655940035	BRENDA	RUSSELL	2021-04-09	2021-04-09					\$48	\$0	
	0004689200003	LAWRENCE L	NEWTON JR	2021-04-09	2021-04-09					\$83	\$0	
	0004737300019	JAMES A	WALLACE JR	2021-04-09	2021-04-09					\$746	\$0	
	0004737300022	JAMES A	WALLACE JR	2021-04-09	2021-04-09					\$175	\$0	
	0004778090014	DEIDRA Y	NELSON	2021-04-09	2021-04-09					\$24	\$0	
	0004929540017	TIA N	PILKAY	2021-04-09	2021-04-09					\$2	\$0	
	0005160010017	BARBARA J	TYLER	2021-04-09	2021-04-09					\$132	\$0	
	0005441320007	NICOLE D	WALKER	2021-04-09	2021-04-09					\$13	\$0	
	0005472310011	AMANDA D	MORGAN	2021-04-09	2021-04-09					\$54	\$0	
	0005548140010	IVA GAIL	VALENTINE	2021-04-09	2021-04-09					\$131	\$0	
	0005705500013	MELONI H	SMITH	2021-04-09	2021-04-09					\$67	\$0	
	0005705500014	MELONI H	SMITH	2021-04-09	2021-04-09					\$136	\$0	
	0005778480018	BRENDA D	RUSSELL	2021-04-09	2021-04-09					\$34	\$0	
	0005779880041	PATRICIA A	STIEBER	2021-04-09	2021-04-09					\$80	\$0	
	0005886100017	MELISSAI	LAMREDT	2021-04-00	2021-04-00					\$6	\$0	

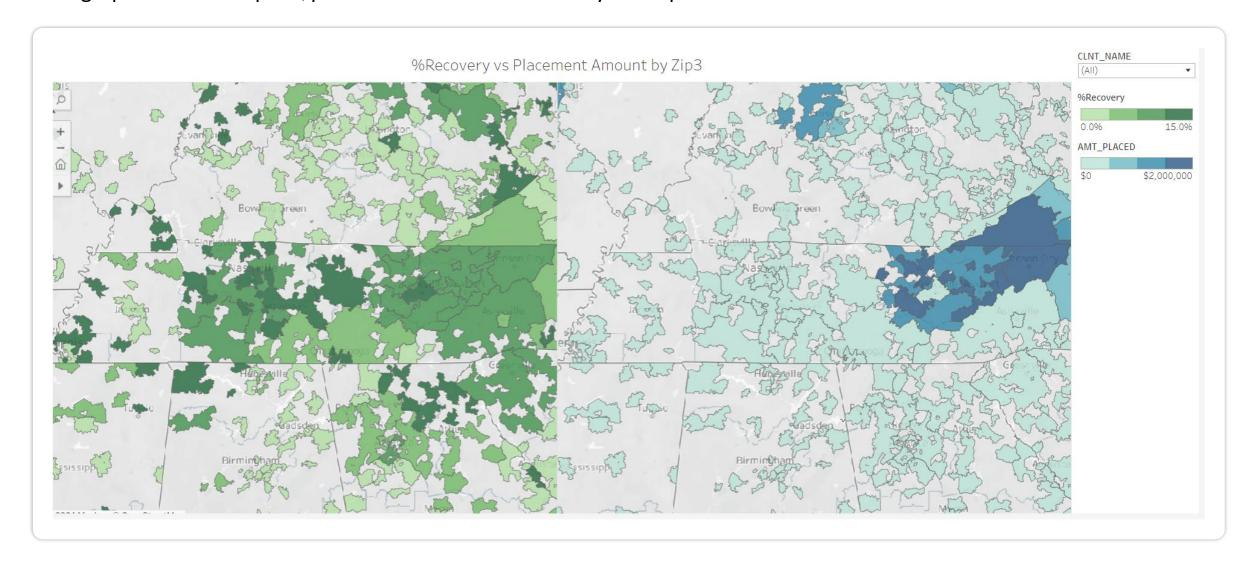
Distribution by State

Geographical heat map of \$placed amount and %recovery at a state level



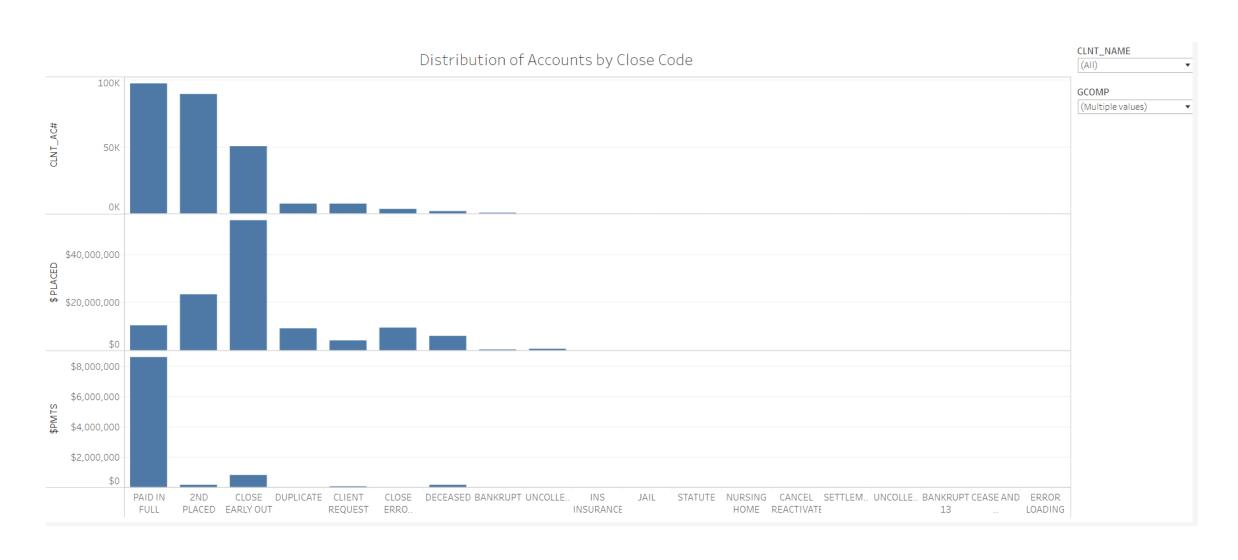
Localized Geo Distribution at Zip3 level

Geographical heat map of \$placed amount and %recovery at a zip3 level



Distribution by Close Codes

Distribution of KPIs (count of accounts, \$placed, \$payments) by close codes



Collector Performance

Collector performance metrics by collector name/code: active #/\$, attempts, commission, payments etc.

			Collector R	eport			
COLLECTOR_CODE_EV	COLLECTOR_NAME_EV	ACTIVE#	ACTIVE\$	ATTEMPTS_MTD	COMMISSION-MTD	COMMISSION-YTD	GOAL_ATTEMPTS_MTI
MTR	WZNWZ XSZPMZN	382	86,722	15	250	3,434	
MVO	MONRXZ OZWOR	1	77	0	0	0	
MWV	MZRP VWMONWS OUURXV	1,215	429,931	0	203	1,902	
OMTR	OVTZO MTR - WZNWZ	9	148,956	0	56	224	
OT01	POOO OVTZOS	11,913	23,981,823	648	106	715	
OT10	OVTZO-PZRVN ZOORSON	20	2,256	0	0	0	
OT20	OVTZO - QVNNY QOSNSON	19	176,278	7	84	518	
OT21	SSZNNON SMVZRMZN	2	300	0	7	28	
OT22	OVTZO XOOOVXTOR	1	620	0	0	0	
OT24	SZOOY OVTZO	3	1,473	0	0	0	
OTOS	SOUSV	86	21,947	0	0	0	
OVT	OVTZO XOOOVXTOR	206	261,568	0	411	3,292	
OVT2	OVTZO XOOOVXTOR 2	14	8,231	0	0	94	
OVT3	OVTZO 3	167	188,388	0	452	3,941	
OVT5	YZRYZRZ	1	393	0	0	0	
OVT6	TZMMY	1	1,302	0	0	0	
OVT7	XRYSTZ;	3	2,225	0	0	0	
OYW	OY WOZN	1	-22	0	0	0	
OZN	ZNTVO OZUUVRTY	5	762	0	0	0	
P01	POOOVW ZXXOUNTS	86,620	300,837,374	161,560	44,202	288,824	
POM	PZRVN MVZWV	1	267	0	0	0	
POX	PZRVN XOOVMZN	10	1,444	0	0	0	
POZ	PZRVN ZOORSON	10	1,898	0	0	0	1,0
PWY	PVNNY YZYS	275	64,653	1	0	363	
QOP	QVSSRXZ PVTVRS	2,307	750,858	95	5,762	38,625	
QSQ	QVNNY SUV QOSNSON	2,030	701,364	490	6,412	32,414	
RON	RVYVXXZ NVVXV	5	1,309	0	0	0	1,0
RYOT	RYOT PZYMVNTS	3	998	0	0	3	

Collector Snapshot

Collector metrics by collector name/code filtered by current month/rest of the year and next year

				Colle	ector Snapsho	t					(AII)
Collector_	C Collector_Name	PDC_Number	PDC_Amount	PDC_Commission	CC_Numb 	CC_Amount	CC_Commission	Total_Number	Total_Amount	Total_Commission	
ABO	AMY BOLTON	26	\$1,253	\$271	56	\$1,970.0	\$418	82	\$689	\$3,223	Time_Period • Current Mon
ANL	ANGEL LAMAR	1	\$50	\$12	5	\$175.0	\$110	6	\$122	\$225	Next Yr
ART	ANGEL TUCKER	2	\$77	\$17	0	\$0.0	\$0	2	\$17	\$77	Rest Of The
CLJ	LEANN	23	\$1,346	\$278	43	\$1,653.3	\$328	66	\$606	\$2,999	
DPE	DEDRA PETTY	91	\$5,073	\$891	88	\$3,461.8	\$663	179	\$1,554	\$8,535	
DYH	DEBBIE HANNA	37	\$1,943	\$424	84	\$8,312.8	\$1,548	121	\$1,972	\$10,256	
HOUS	HOUSE	0	\$0	\$0	1	\$2.0	\$10	1	\$10	\$2	
JLP	JESSICA PETERS	26	\$1,229	\$242	86	\$3,481.6	\$707	112	\$949	\$4,710	
JSJ	JENNY SUE JOHNSON	29	\$1,442	\$261	37	\$1,902.4	\$396	66	\$657	\$3,345	
LEG	LEGAL COLLECTOR	0	\$0	\$0	2	\$25.0	\$134	2	\$134	\$25	
LEG3	LEGAL 3	18	\$555	\$69	12	\$412.5	\$65	30	\$134	\$968	
LG20	LEGAL - JENNY JOHNSON	1	\$35	\$0	2	\$150.0	\$22	3	\$22	\$185	
LJAH	HOLMES ATTORNEY	13	\$1,172	\$329	2	\$100.0	\$994	15	\$1,323	\$1,272	
LMPO	MURPHY LAW	63	\$4,089	\$936	106	\$4,070.5	\$1,343	169	\$2,279	\$8,159	
MDE	MARK EDMONDS OFFICE	1	\$25	\$7	1	\$200.0	\$60	2	\$67	\$225	
MGR	WANDA CHAPMAN	5	\$214	\$48	1	\$5.0	\$1	6	\$49	\$219	
NP01	NO PHONES 01	9	\$100	\$18	22	\$715.0	\$161	31	\$179	\$815	
P01	POOLED ACCOUNTS	65	\$2,814	\$550	228	\$7,480.3	\$1,591	293	\$2,142	\$10,294	
PDB	PENNY BAYS	0	\$0	\$0	1	\$20.0	\$4	1	\$4	\$20	
POOL	SCC POOLED	0	\$0	\$0	1	\$175.0	\$66	1	\$66	\$175	
SHM	SHANNA MARINEAU	56	\$2,636	\$533	63	\$2,628.5	\$559	119	\$1,092	\$5,265	
SMS	SHANNON HOLT	5	\$130	\$25	0	\$0.0	\$0	5	\$25	\$130	
	SHANNON SMEARMAN	1	\$20	\$4	3	\$75.0	\$0	4	\$4	\$95	
SSA	SIERRA ARRINGTON	34	\$4,192	\$871	17	\$681.0	\$147	51	\$1,017	\$4,873	
TJS	TIM SWANSON	60	\$2,720	\$607	42	\$2,013.7	\$460	102	\$1,067	\$4,734	
WDD	DOM DDADCHAM	Λ	¢220	¢eo	12	¢cce n	¢11E	17	¢170	¢nor	

Individual Collector Snapshot

Collector metrics for a selected collector by current month/rest of the year and next year



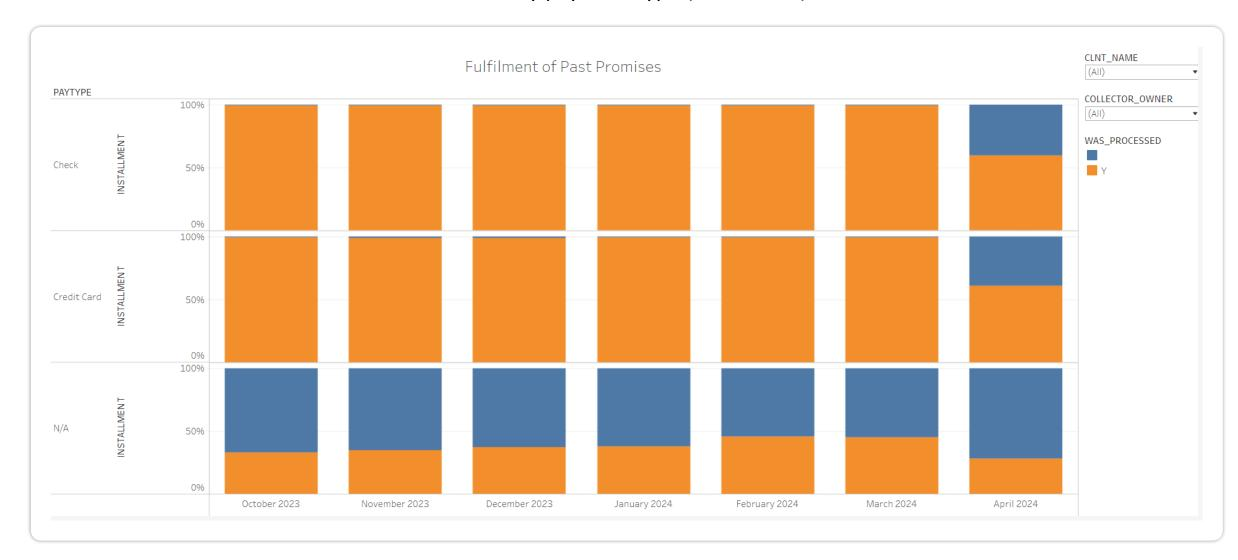
Payment Status MTD

Information on current MTD payments & pending promise payments by clients

		Payment Status Currer	nt Month		
CLIENT_NAME	Payments_MTD	Pending_Check	Pending_CreditCard	Pending_N/A	Total_Mth_Est
Grand Total	\$539,039	27,883	40,006	9,276	616,204
Abbott-Cummerata	\$0				
Abbott, Leannon and Stehr	\$200				
Abernathy-Bauch	\$0				
Abernathy, Grimes and Schaefer	\$1,081	25	80	90	1,276
Abshire-Altenwerth	\$35				
Abshire, Boyle and Crooks	\$140			50	
Adams Inc	\$410	50	30		
Adams-Gislason	\$0				
Adams, Connelly and Lockman	\$0				
Adams, Kuvalis and Stracke	\$1,835	100	165		
Altenwerth-Gutkowski	\$0				
Altenwerth-Stokes	\$0				
Anderson, Pacocha and Kautzer	\$25		52		
Ankunding Inc	\$0		50		
Ankunding-McClure	\$2,834		125		
Armstrong Group	\$0		15		
Armstrong PLC	\$1,134		30		
Armstrong, Cummings and Fritsch	\$90		25		
Auer, Gleichner and Goodwin	\$700				
Auer, Witting and Schmidt	\$450		35		
Aufderhar, Hahn and Sipes	\$30				
Bahringer Inc	\$0				
Bahringer, Dickens and Stiedemann	\$0				
Bailey Inc	\$0				
Bailey Ltd	\$0				
Bailey, Simonis and Ward	\$0				
Ralistrari-Koann	\$192	25		185	

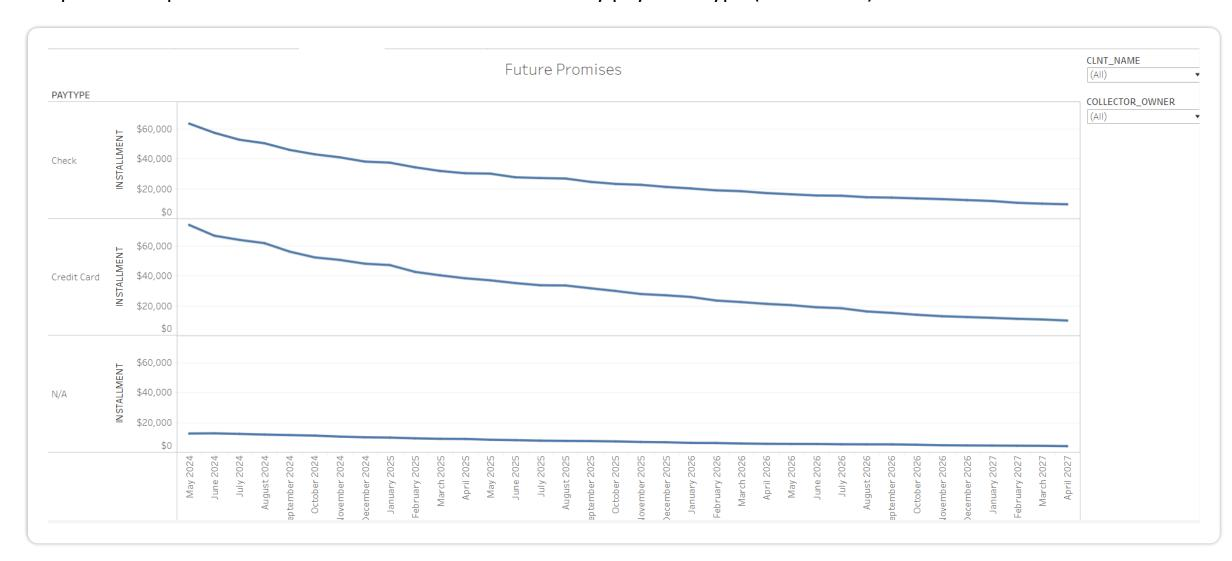
Past Promise Fulfilment

Fulfillment %s for last 6 months + current month by payment type (check vs cc)



Future Promise Amount Trend

Captures the promise amount trend for next 36 months by payment type (check vs cc)



Broken Promises

Details of paying accounts that were on a plan but didn't pay

				В	roken Promi	ises					CLNT_NAME (Multiple values)
CLNT_AC#	CLNT_NAME	CLNT_NUMBER	PLACE_DT	FIRST_NAME		LAST_PAY		PROMISE	AMT_PLACED	PMTS_TO_DAT	PLACEMENT YR
174182-14099	Hagenes, McLaughli		2021-12-16	ALAN RANDALL	TURNER		2024-04-10	\$45	\$45	3	
193751	Wiegand LLC	612160	2023-03-03	ABDULHAQ	RAHIMI		2023-09-08	\$1	\$170		(AII)
221011	Baumbach-Carter	610455	2023-07-17	MADISON	SHELTON		2024-04-12	\$136	\$136	9	CLOSE_CODE
234283A1814G142	Cronin Group	500036	2019-08-09	BRIDGETTE ANN	HOPPE		2024-04-22	\$192	\$192	5	CLOSE_CODE
235452A21626G1	Ward, Rolfson and R	501151	2023-04-06	MELINDA R	BROOKS		2024-04-17	\$50	\$1	5	
242678A2554G101	Franecki Inc	500473	2022-08-25	MICHAEL E	TOOMBS		2024-04-12	\$300	\$300	5	
259517A21626G2	Nicolas Group	501154	2023-05-19	ALONZO	CLIATT		2023-08-11	\$1	\$71	9	
283089A1814G5	Reinger-Torp	233220	2021-02-10	AUSTIN	ANDERSON	2021-03-12	2024-02-15	\$102	\$203	\$10	
342799A21626G2	Nicolas Group	501154	2023-04-09	JERRY	SCOTT		2023-08-15	\$52	\$26	5	
367898A21626G4	Stiedemann, Rosen	501152	2023-05-19	JUAN	BARNES-LEONARI	D 2023-12-15	2023-07-21	\$220	\$231	\$6	
487136 922662	Kris, Kuhic and Mag	609995	2022-02-21	MAURICE	SOUTHALL		2023-07-21	\$45	\$45	9	
741827	Weissnat LLC	500358	2020-09-17	AMANDA	PACK		2020-12-28	\$25	\$308	5	
748621	Jenkins, Ward and S	500359	2020-12-15	CODY ALEXANDER	KEELE	2023-06-22	2024-03-21	\$476	\$1,903	\$1,05	
990414A2433G101	Hoeger, Bruen and K	233300	2022-09-22	BURNIE	PENNINGTON		2024-04-19	\$25	\$62	5	
1003193A2433G101	Hoeger, Bruen and K	233300	2023-04-11	SUZANNE	FRANZIA		2024-04-22	\$92	\$92	5	
1085790	Gulgowski Inc	500379	2023-04-22	REECE	WINTERS		2024-04-19	\$92	\$3	5	
1888890	Gulgowski Inc	500379	2024-03-04	ELIZABETH	BYERLEY		2024-04-20	\$50	\$7	5	
3049670	Gulgowski Inc	500379	2024-01-16	JAMES	CLARK		2024-04-15	\$612	\$17	5	
3103051-0002	White, Orn and John	. 500797	2023-09-05	JOE	PUGH	2024-02-29	2024-04-18	\$50	\$1,891	\$2:	
3389031-0001	Funk, Tillman and B	100200	2010-09-29	JOHN	MCCONNELL	2019-07-03	2019-09-15	\$100	\$1,448	\$1,71	
	Spinka Ltd	100200	2010-09-29	JOHN	MCCONNELL	2019-07-03	2019-09-15	\$100	\$1,448	\$1,71	
3969200	Gulgowski Inc	500379	2020-09-09	SHERRY	MESSICK		2021-09-16	\$1,058	\$30	9	
4355077	Pacocha, Osinski an	701520	2023-01-16	ROBIA	KAYLOR		2023-03-20	\$1	\$70	9	
5365300	Gulgowski Inc	500379	2023-12-04	CAROL	JUSTIS	2024-03-12	2024-04-12	\$40	\$60	\$5	
6994425	Pacocha, Osinski an	701520	2022-09-06	EDDIE	ROBINSON		2022-10-10	\$28	\$28	9	
7222680	Gulgowski Inc	500379	2023-06-27	SAMUEL	ESPINOSA TRUEB	A	2023-08-30	\$525	\$310	5	
7602247	Upton LLC	607220	2023-05-31	LOPEZ	VASQUEZ		2023-08-28	\$79	\$79	5	
7865640	Gulgowski Inc	500379	2023-11-06	MIRNA YAMILETH	VILLEDA ARITA		2024-04-22	\$117	\$68		

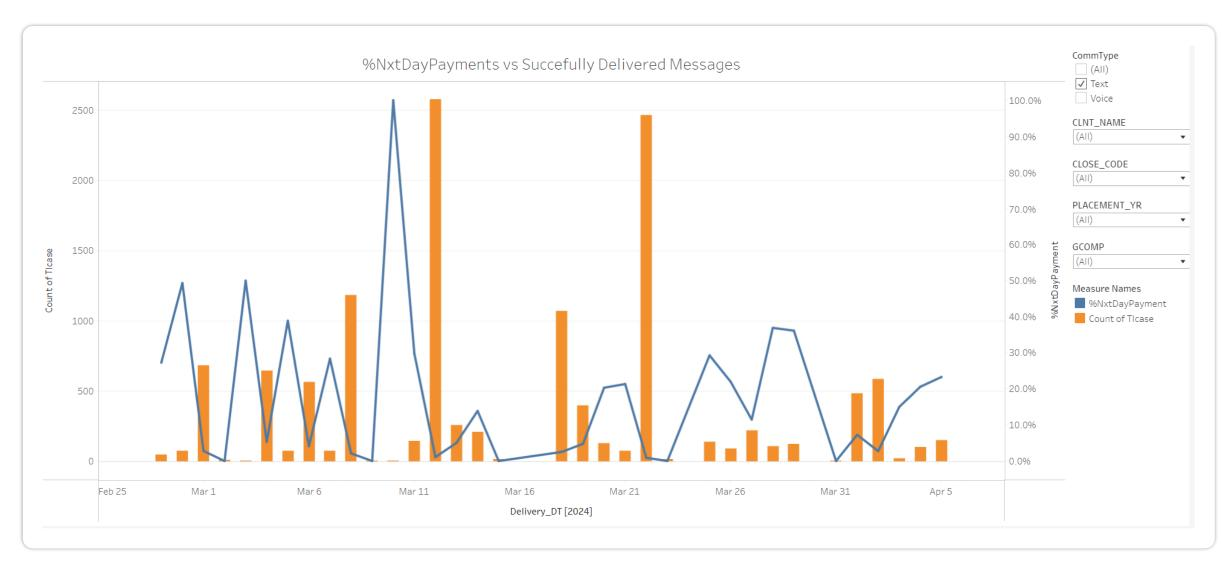
Text Log: Summary Counts

Base KPIs for Text/Voice messages delivery along with high level information on number of payments received next day

CommType Delivery_Desc %CaseCnt along Delivery_Desc Count of Ticase NxtDayPayment %NxtDayPayment filed (Mu CaseCnt along Delivery Desc Count of Ticase NxtDayPayment filed (Mu CaseCnt along Delivery Desc Count of Ticase NxtDayPayment filed (Mu CaseCnt along Delivery Desc Count of Ticase NxtDayPayment filed (Mu CaseCnt along Delivery Desc Count of Ticase NxtDayPayment filed (Mu CaseCnt along Delivery Desc Count of Ticase NxtDayPayment filed (Mu CaseCnt along Delivery Desc Count of Ticase NxtDayPayment filed (Mu CaseCnt along Delivery Desc Count of Ticase NxtDayPayment filed (Mu CaseCnt along Delivery Desc CaseCnt along Delivery De
Text a. MSG Delivered Successfully 83.6% 12,555 665 5.3%
C. MSG Queued for Delivery by Carrier 2.1% 312 13 4.2% i. Unable to forward 2.2% 332 1 0.3% k. Subscriber Insufficient Credits 1.8% 265 0 0.0% I. Invalid destination address 2.1% 311 4 1.3% m. System Error 0.0% 6 0 0.0% voice a. MSG Delivered Successfully 68.0% 100,950 275 0.3% b. MSG Not Delivered 30.6% 45,392 59 0.1% c. Not a wireless number 0.3% 431 0 0.0% c. Not a wireless number 0.0% 100,950 0.0% c. Not a wireless number 0.0% 0.0% c. Not a wireless number 0.0% 0.0% c. Not a wireless number 0.0%
c. MSG Queued for Delivery by Carrier i. Unable to forward 2.296 332 1 0.396 k. Subscriber Insufficient Credits 1.896 265 0 0 0.096 I. Invalid destination address 2.196 311 4 1.396 (All)
i. Unable to forward
I. Invalid destination address 2.196 311 4 1.396
m. System Error 0.0% 6 0 0.0% GCOl Coice a. MSG Delivered Successfully 68.0% 100,950 275 0.3% GCOl Coice b. MSG Not Delivered 45,392 59 0.1% (All)
m. System Error 0.0% 6 0 0.0% GCOl Color a. MSG Delivered Successfully 68.0% 100,950 275 0.3% GCOl Color b. MSG Not Delivered 30.6% 45,392 59 0.1% (All)
b. MSG Not Delivered 30.6% 45,392 59 0.1% C. Not a wireless number 0.3% 431 0.000 0.0%
b. MSG Not Delivered 30.6% 45,392 59 0.1% (All)
c. Not a wireless number 0.3% 431 0 0.0%
d. Account Restrictions 0.5% 740 0 0.0%
zz. 101 0.696 912 0 0.096 (AII)

Text Log: Next Day Payment Trend

A visual of how many messages vs how many next day payments were received on daily basis



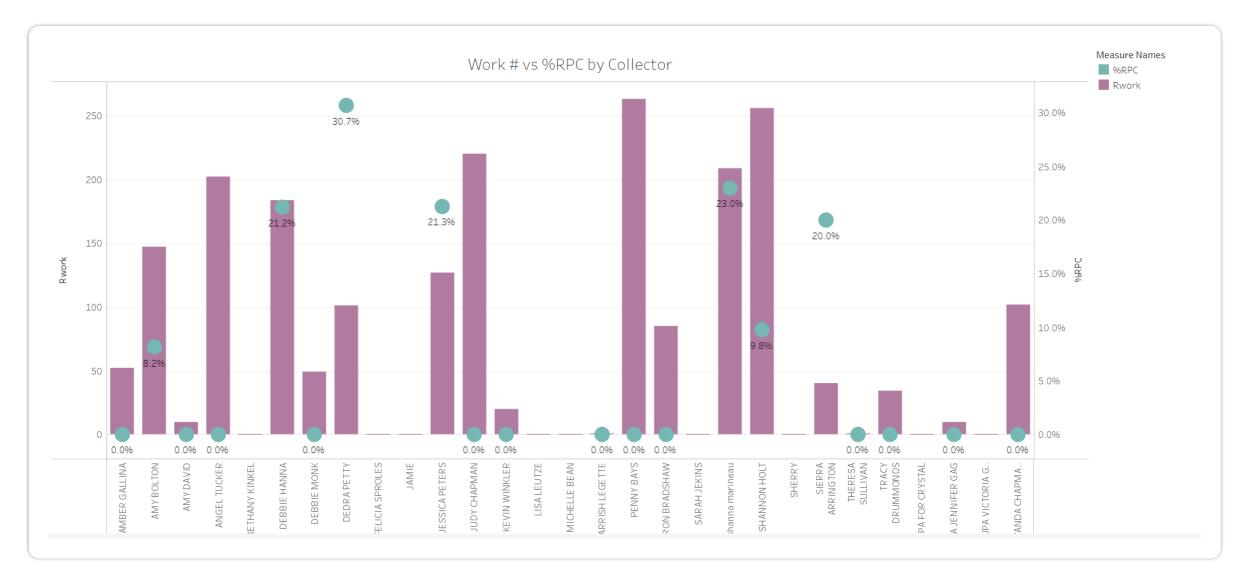
Text Log: Next Day Payments by Age

Information about variation in %payments received next day by age of the guarantor

		Case Count by Delivery Status (N	Non Null) & Comm Type	CLNT_NAME (AII)
CommType	GDOB_Age	Count of Ticase	NxtDayPayment	%NxtDayPayment (Multiple values)
Text	a. <=20	194	4	2.196 (Multiple values)
	b. 21-25	546	21	3.8% CLOSE_CODE
	c. 26-30	897	53	5.9% (AII)
	d. 31-35	973	46	4.7%
	e. 36-40	946	55	5.8% PLACEMENT_YR
	f. 41-45	981	49	5.0% (AII)
	g. 46-50	976	97	9.9%
	h. 51-55	1,076	52	4.8% GCOMP
	i. 56-60	947	80	8.4% (AII)
	j. >60	1,858	94	5.196 Letter_Code
	Missing	3,161	114	3.6%
Voice	a. <=20	1,497	4	0.3%
	b. 21-25	4,665	14	0.3%
	c. 26-30	8,228	23	0.3%
	d. 31-35	11,090	38	0.3%
	e. 36-40	11,915	34	0.3%
	f. 41-45	11,406	24	0.2%
	g. 46-50	9,658	26	0.3%
	h. 51-55	8,754	34	0.4%
	i. 56-60	7,445	15	0.2%
	j. >60	14,366	29	0.296
	Missing	11,926	34	0.3%

RPC Trend

Work# & %RPC by collector



Liquidation

Liquidation %s over quarters for 24 months by client

			0/	6Liquidation Q	1-08 by Client					PLACEMENT_YR
			/\	oriquidation Q	I QO'DY CHEFT					2021
CLNT_NAME =	AMT_PLACED	%Liq: Q1	%Liq: Q2	%Liq: Q3	%Liq: Q4	%Liq: Q5	%Liq: Q6	%Liq: Q7	%Liq: Q8	
Lueilwitz, Pacocha and Cu	23.21M	0.12%	0.24%	0.29%	0.38%	0.44%	0.66%	0.70%	0.72%	
Thompson PLC	13.85M	0.29%	0.43%	0.63%	0.69%	0.74%	0.77%	0.79%	0.81%	
Mante and Sons	12.92M	1.02%	2.55%	3.71%	4.2096	4.44%	4.71%	5.13%	5.37%	
Effertz-Bradtke	12.48M	0.04%	0.06%	0.07%	0.0896	0.09%	0.11%	0.12%	0.13%	
Stark Group	8.57M	0.88%	1.40%	1.81%	2.06%	2.78%	3.03%	3.15%	3.55%	
Homenick, Mills and Glover	8.17M									
White, Orn and Johnson	7.57M	0.27%	0.56%	1.13%	1.2296	1.14%	1.18%	1.22%	1.25%	
Doyle-Bernier	7.34M	1.37%	1.81%	2.15%	2.46%	2.73%	2.78%	2.99%	3.09%	
Gulgowski Inc	4.22M	15.71%	21.64%	24.92%	27.05%	29.26%	30.73%	31.97%	33.05%	
Jenkins, Ward and Schimm	3.81M	1.04%	1.62%	2.34%	2.51%	2.66%	2.69%	2.74%	2.81%	
Hirthe-Skiles	3.35M	4.94%	7.72%	9.59%	10.97%	12.84%	13.91%	15.33%	16.63%	
Legros Group	3.32M	0.27%	0.84%	1.06%	1.28%	1.40%	1.49%	1.75%	1.95%	
Waelchi Ltd	3.25M	1.89%	2.59%	2.99%	3.46%	3.82%	3.98%	4.13%	4.34%	
Parker-Macejkovic	2.90M	6.33%	8.78%	10.36%	12.63%	13.58%	15.18%	16.71%	17.76%	
Luettgen-Mohr	2.86M	0.35%	1.04%	1.13%	1.28%	1.28%	1.30%	1.32%	1.33%	
Kulas, Boyer and Wiegand	2.68M	1.14%	1.61%	2.05%	2.28%	2.44%	2.49%	2.55%	2.62%	
Tremblay Inc	2.20M	0.92%	1.39%	1.75%	1.92%	2.00%	2.09%	2.15%	2.20%	
Ullrich, Leffler and DuBuque	1.99M	0.58%	0.76%	0.87%	0.97%	1.00%	1.02%	1.03%	1.12%	
Stroman-Rau	1.84M	5.56%	8.10%	12.79%	13.67%	14.45%	15.13%	16.03%	17.41%	
Goodwin-Heidenreich	1.79M	7.26%	10.90%	13.11%	14.66%	15.83%	17.24%	18.48%	19.45%	
Rohan-Ryan	1.74M	2.20%	3.48%	3.99%	4.60%	4.92%	5.23%	5.34%	5.39%	
Bosco Inc	1.70M	0.81%	1.07%	1.39%	1.39%	1.39%	1.39%	1.39%	1.39%	
Marks, Koelpin and Predov	1.70M	1.11%	2.37%	3.29%	3.72%	3.94%	4.14%	4.42%	4.70%	
Abernathy, Grimes and Sc	1.64M	0.31%	0.44%	1.52%	1.55%	1.59%	1.62%	1.76%	1.82%	
Hackett-Marks	1.58M	1.04%	3.41%	4.23%	4.65%	4.81%	4.89%	5.21%	5.25%	
HIII PLC	1.41M	2.83%	4.28%	5.39%	6.74%	7.91%	8.90%	9.42%	9.82%	
Balistreri-Koepp	1.34M	0.59%	1.29%	1.50%	1.65%	1.74%	1.91%	3.08%	3.21%	
Pacocha-Cormier	1.32M	1.02%	1.21%	1.42%	1.73%	1.86%	2.57%	2.72%	2.82%	
Nicolas. Hodkiewicz and La	1.24M	1.03%	1.78%	2.26%	2.4196	2.51%	2.58%	2.72%	2.78%	